

GENERAL

High quality sink formed of #18 (1.2mm) gauge copper or type 304 (18-8) nickel bearing stainless steel material. Specialty Collection copper sinks are made from genuine solid, uncoated material and will naturally tarnish. Select models available with Statement feature. Universal mount sink can be installed as a top mount or undermount.

SCF16CH copper with hammered mirror finish

- SCF16CM copper with mirror finish
- SCF16CS copper with satin finish
- SCF16SH stainless steel with hammered mirror finish
- SCF16SM stainless steel with mirror finish

SCF16SR stainless steel with a rugged satin finish

DESIGN FEATURES

Bowl Depth: 7" (178mm).

Underside: Fully undercoated to reduce condensation and dampen sound.

Fastening Method: For drop-in application, utilize clips and attach to threaded stud (see illustration "A" below). For undermount application, utilize undermount mounting clips-not furnished (see illustration "B" below).

OTHER

Drain Opening: 1-1/2" (38mm).

Sink includes overflow assembly with matching face plate.

Sink models SCF16CH, SCF16CM, SCF16CS, SCF16SH, SCF16SM and SCF16SR are listed by the International Association of Plumbing and Mechanical Officials as meeting the requirements of the Uniform Plumbing Code and the National Plumbing Code of Canada.

OPTIONAL ACCESSORIES

Drain: LK174, LK175

OPTIONAL STATEMENT FEATURE

Part No. Suffix for Statement Option	Pattern Name	Pattern Graphic	Pattern Style & Location				
BAM	Bamboo		Entire inside bowl surface				
BBL	Bubbles		Entire inside bowl surface				
GRB	Garland Bath	WRWR SWSSE	Border – all around the sink bowl				
HER	Hers	Hers Patch - rear wall on					
HIS	His	His	Patch – rear wall only				
SEA	Seaside	@*@	Border – all around the sink bowl				

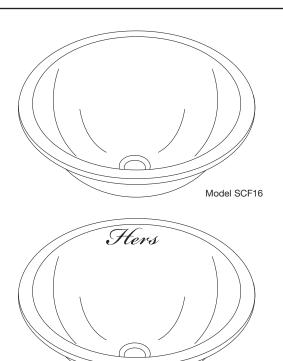


ILLUSTRATION A

Model SCF16HER

Installation Profile for Top Mount Application

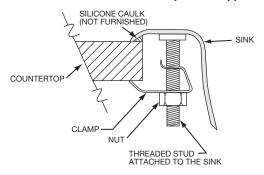
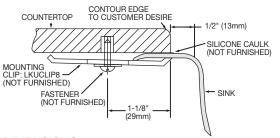


ILLUSTRATION B

Installation Profile for Undermount Application

The template provided with each sink provides the only type of undermount installation recommended by Elkay.



SEE OTHER SIDE FOR PRODUCT DIMENSIONS.

In keeping with our policy of continuing product improvement, Elkay reserves the right to change product specifications without notice. Please visit elkayusa.com for most current version of Elkay product specification sheets. This specification describes an Elkay product with design, quality and functional benefits to the user. When making a comparison of other producers' offerings, be certain these features are not overlooked.

2222 Camden Court Oak Brook, IL 60523

Asana[™]Universal Mount Sinks Model SCF16 Series



SINK DIMENSIONS*

Model Number	0.D.	I.D.	D	Cutout in Countertop	Minimum Cabinet Size
SCF16CH	16¼ (413mm)	14 (356mm)	7 (178mm)	See Template for undermount application. For drop-in application use sink upside down as template and cut 5/16" (8mm) INSIDE sink outline.	21 (533mm)
SCF16CM	16¼ (413mm)	14 (356mm)	7 (178mm)		21 (533mm)
SCF16CS	16¼ (413mm)	14 (356mm)	7 (178mm)		21 (533mm)
SCF16SH	16¼ (413mm)	14 (356mm)	7 (178mm)		21 (533mm)
SCF16SM	16¼ (413mm)	14 (356mm)	7 (178mm)		21 (533mm)
SCF16SR	16¼ (413mm)	14 (356mm)	7 (178mm)		21 (533mm)
SCF16SM (Statement option)	16¼ (413mm)	14 (356mm)	7 (178mm)		21 (533mm)

*Length is left to right. Width is front to back.

